IOT BASED GARBAGE MONITORING SYSTEM AND NOTIFICATION APPLICATION

Abstract

In today's world there is an immense growth in the population of the cities due to this rapid urbanization there is a waste collection that leads to various infectious diseases in the environment. There is a concept with the prototype which we have built that is the Recycle, Reuse, Reduce policies throughout this waste management system. access to get real-time information about each bin and avoid overloading of these bins. The proposed framework reduces the labor cost and saves time and energy of the system. access to get real-time information about each bin and avoid overloading of these bins. access to get realtime information about each bin and avoid overloading of these bins. The proposed framework reduces the labor cost and saves time and energy of the system.

Keywords: IOT, Garbage Monitoring System and notification application, Reuse, Reduce policies

Authors

Arjun K

Assistant Professor
Department of Computer Science &
Engineering
Sri Dharmasthala Manjunatheshwara
Institute of Technology
Ujire, Karnataka, India.
arjun.k.shetty.cs@gmail.com

Varuna Kumara

Assistant Professor (Sr.)
Artificial Intelligence and Machine
Learning
Moodlakatte Institute of Technology
Kundapura, Karnataka, India.
vkumarg.24@gmail.com

Melwin D Souza

Associate Professor and Vice Principal Department of Computer Science and Engineering Moodlakatte Institute of Technology Kundapura, Karnataka, India mellumerdy@gmail.com

Balanageshwara S

Assistant Professor (Sr.)
Electronics and Communication
Moodlakatte Institute of Technology
Kundapura, Karnataka, India
nageshwar.boss@gmail.com

Akshatha Naik

Assistant Professor (Sr.)
Electronics and Communication
Engineering
Moodlakatte Institute of Technology
Kundapura, Karnataka, India
akshathanaik@mitkundapura.com

IOT BASED GARBAGE MONITORING SYSTEM AND NOTIFICATION APPLICATION

I. INTRODUCTION

1. Project Introduction: A smart City is a city development that is usually done and helps in managing multiple times the various communication technology. Waste management has been the major issue as well as the task in most of the cities so that they inculcate the best way of waste disposal method. Today in most of the public places there are no proper method is followed, because we cannot monitor the dustbins manually. Introduction of the smart bin and using the sensors to monitor them using embedded systems for real time data processing. This data will have a optimization method to know the various applications such as saving money, saving fuel and importantly less time. Since it is a customized path for waste management trucks to reduce trips leading to less population and reduction in staff. And automation of this system must be done for all the homes, offices, industries, public and private properties.

Introduction of the smart bin and using the sensors to monitor them using embedded systems for real time data processing. This data will have a optimization method to know the various applications such as saving money, saving fuel and importantly less time. Since it is a customized path for waste management trucks to reduce trips leading to less population and reduction in staff. And automation of this system must be done for all the homes, offices, industries, public and private properties.

2. **Problem Description:** Nowadays, there are tons of flats and apartments which have been built in the rapid urbanization area. This is due to high housing demands which have been drastically risen as a result of migration from villages to cities to find work in order to accommodate the growing population. The disposal of solid waste from private houses and the residents of the apartments use a common dustbin.

So, the suggested structure lowers personnel costs while also saving the system time and energy. We mostly utilized Arduino, NODEMCU, Servo Motors, and Ultrasonic Sensors to build this prototype. The software element is the Blynk app, which is utilized to receive notifications. This concept might serve as the foundation for a smart waste disposal system in urban areas.

II. LITERATURE REVIEW

1. Literature Survey: The authors [1] Neha Shinde and Sayli Bhambre, is to use IOT technology (electronics and application) to improve the present urban waste management situation and enable two-way communication between the infrastructure and the operators/administrators. In the suggested system, there are several trash cans scattered across the city or on the campus. Each trash can has a low-cost embedded device that tracks the level of the trash cans and a distinctive ID that makes it simple to determine which trash can is full.

The authors [2] Sayali Suryakant Chalke and Mohini Bhalero . Information concerning garbage container filling is handled automatically by the system during the creation of an ideal route in order to solve optimization problems. When the garbage cans are close to overflow, a GSM module is utilised to connect with the server room, and an alert will be delivered. The position of the trash cans can be determined with the aid of

the GPS module. The coordinate location of the trash container, which will be given by the GPS module, will also be included in the warning signal. This system had a dashboard, an Android app for tracking rubbish, and it also gave the driver the best route for collecting waste.

The authors [3] Prajakta More and Shelkikar R.P have suggested that a new system is required to dispose of trash appropriately. By offering an IOT-based solution, the tracking, gathering, and management processes may be watched over. LoRa technology is one method for ensuring the efficiency and dependability of the system. Compared to Wi-Fi or Bluetooth, LoRa technology is utilised for long-distance data transfer. Here, data from the trash can is collected by sensors and transmitted to the gateway using LoRa Technology. With MQTT, the data from the gateway is gathered and stored in the cloud over the Internet. The functioning of the suggested system design takes into account the initial level of solid waste segregation.

The authors [4],Minhaz Uddin Sohag and Amit Kumer Podder created an IOT-based system that uses garbage bin status to inform the user and the relevant authorities of the level. The identity system, automatic lid system, micro-controller, display system, and communication system are all coordinated by an integrated Arduino programme. On the front side of the trash can is an ultrasonic sensor. The ultrasonic sensor's transmitter generates an ultrasonic sound that is audible to humans, and the receiver picks up the sound waves that are reflected off of solid things. For the smart waste management system, a prototype of a smart trash can is being created.

The authors [5] Innu Sosunova and Jari Porras Eventually, more cooperation between public and private parties will be necessary to effectively improve trash management. Using GPS technology to map the current garbage collection truck routes and identify the places where the collection is not being done. Newly optimised routes are created basedon inputs such as geography, demand from locals, frequency, and traffic conditions. Blockchain technology may be the foundation of SWM systems. Blockchain technology uses public key cryptography systems and cryptographic hash functions to assure the decentralisation and security of transactions. SWM systems that determine the individual cost of waste management frequently employ the pay-as-you-throw usage-pricing model, in which users are paid a fee depending on the amount of garbage they produce.

2. Comparative Analysis of the Related Work: The table 1 discusses the comparative analysis of the current systems considering the suggested proposal.

Table 1:	Comparative	Analysis
----------	-------------	-----------------

Sl. No	Author(s)	Algorithms/Techniques	Performance Measures
1.	Sayali	The level of garbage in the bin is detected by	Accuracy
	Suryakant	using the ultrasonicsensor and communicates to	
	Chalkeand	control room using GSM system	
	Mohini Bhale		
2.	Prajakta	Need of new mechanism toproperly dispose	Accuracy
	More and	the waste.	
	Shelkikar R.P		
3.	Neha shinde	A centralized system for real-timemonitoring of the	Accuracy
	and Sayli	garbage	
	Bhambre		

3. Summary: In today's world there is an immense growth in the population of the cities due to this rapid urbanization there is a waste collection that leads to various infectious diseases in the environment. There is a concept with the prototype which we have built that is the Recycle, Reuse, Reduce policies throughout this waste management system.

III.PROBLEM FORMULATION

- 1. Problem Statement: The greatest problem regarding waste management in developing countries begins at the very starting point of the process. Due to lack of proper systems for disposal and collections, wastes and garbage's end up in the roads and surrounding. Not only that, there is even no systematic methodology for the collected garbage for treating and recycling thus most of them end up in landfilling and river water, making the environment unhealthier. The prime impediment of implementing smart waste management system based on IoT in a developing country is the social and economic infrastructure of the country itself. The initial stage of this system comprises of proper disposal and collection, which is the biggest challenge. In addition, to motivate and influence people to follow proper waste disposal methods is also important
- 2. Objectives of the Present Study: The objectives of the proposed project are as follows:
 - Study and Comparative analysis of waste Management.
 - Designing and Modelling of efficient system for the monitoring of smart bins.
 - To bring a suitable model so that it can be installed and managed easily and efficiently.
- **3. Summary:** In today's world there is an immense growth in the population of the cities due to this rapid urbanization there is a waste collection that leads to various infectious diseases in the environment. There is a concept with the prototype which we have built that is the Recycle, Reuse, Reduce policies throughout this waste management system.

IV. REQUIREMENTS AND METHODOLOGY

1. Hardware Requirements: The hardware requirements for the proposed project are depicted in Table 2

Table 2:	Hardware	Requirements
----------	----------	--------------

Sl. No	Hardware/Equipment	Specification
1.	Arduino Uno	Microcontroller based on ATmega 328P
2.	Buzzer	KY-006
3.	Ultra-Sonic Sensor	2cm - 400cm noncontactmeasurement
4.	Alcohol Sensor	MQ-3 Sensor
5.	Smoke Sensor	MQ-2 Sensor
6.	GPS module	NEO-6M GPS module, 2.5mhorizontal position accuracy
7.	ESP32	Micro-processor with Wi-Fi

2. Software Requirements: The software requirements for the proposed project are depicted in Table 3

Table 3: Software Requirements

Sl. No	Software	Specification	
1.	Windows OS	64 bit	
2.	Arduino IDE	64 bit	
3.	Blynk	2.0	

- **3. Methodology Used**: The proposed stroke prediction system is implemented using the following steps:
 - Connection of sensor: The first step is to connect the sensor to the microcontroller, here we are using two microcontrollers, one is the Arduino Uno, and another is ESP32.
 - **Data processing:** The next step is to process the code to microcontroller to get the data from respective sensor, here we will be collecting data mainly from ultrasonic sensor.
 - **Sending data to Cloud:** After we get data from ultrasonic sensors, we store the data in the cloud, here we are using the Blynk cloud as it is easy to store data and we can develop our application on this cloud and can monitor real time data so it can be easily displayed to the user with friendly interface.
 - **Sending alert message through WhatsApp:** Here we will be using WhatsApp to send alert messages to the user, this is done using the Wi-Fi feature present in the ESP32 module, once the bin is full the user will get a message as the dustbin is full.
 - Google maps for Tracking the bin: By using the neo-6m GPS module and ESP32 will be display the location of the bins which are full so that it can be tracked by the municipal drivers.

V. SYSTEM DESIGN

1. Architecture of the Proposed System

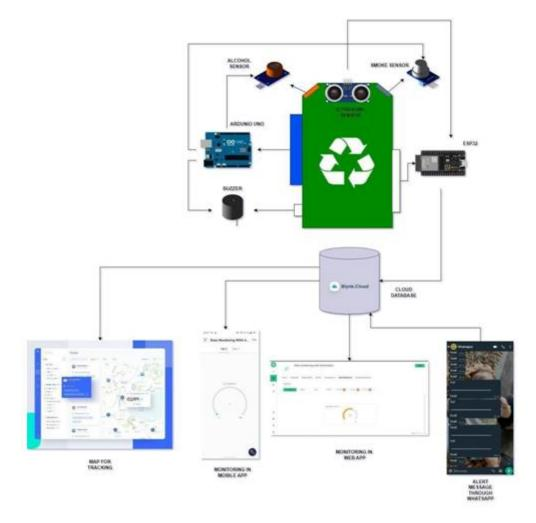


Figure 2: Architecture of the Proposed System

The above diagram shows that the Arduino uno board is connected to the alcohol and smoke sensor and a buzzer, such that if it detects the alcohol or smoke the buzzer will get activated and will give signal, there is another module known as ESP32 which is connected to ultrasonic sensor whose data is send to Blynk cloud through which we can monitor the real-time data in web application and mobile application, it contains WhatsApp bot that is used to send alert messages to the user and there is implementation of map to track the bins which are full.

2. System Flowchart: A system flowchart is a way of depicting how data flows in a system and how decisions are made to control events. Figure 2 depicts the system flowchart.

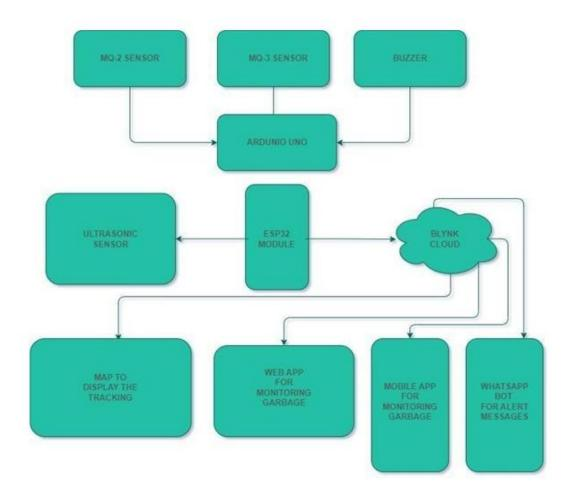


Figure 2: System Flowchart

The readings from the MQ2 and MQ3 sensor is collected using Arduino. Ultrasonic sensor is connected to esp32 module which send data to blynk cloud using this cloud the web application is built for monitoring system and a messaging module is build.

VI. SYSTEM TESTING, RESULTS AND DISCUSSION

1. System Testing: Table 4 shows results of the test conducted using the proposed model. As we conducted several test and our model is responding properly according to the required output.

Table 4: Unit test cases

Test case number	Input	Stage	Expected behavior	Observed behavior	Status P=Pass F=Fail
1	Working	Detection	If detected, the	As expected	P
	ofAlcohol	using	buzzer will get		
	andSmoke	sanitizer and	activated		
	sensor	smoke			

2	Working of ultrasonic sensor	Real-time monitoringin Blynk cloud	The real-time Monitoring will be shown in web app and mobileapp	As expected	Р
3	Sending of alert message through WhatsApp	Using WhatsApp Bot	If the bin is full, message will be send to the app	As expected	P
4	Tracking of bin which are full using google maps	Using web Sever and GPS module	If the dustbinis full, it willbe located onthe map	As expected	Р

The first test case was detection of alcohol and smoke sensor using the MQ-2 and MQ-3 sensor so we used sanitizer for detection of alcohol and smoke for detection of smoke.

The second test case was testing of ultrasonic sensor connected to blynk app which can is used to fetch data from ultrasonic sensor and then display on the web and mobile application. The third test case is sending and alert message to WhatsApp bot that once the dustbin is full it will send message as "full" and once the dustbin is empty it will send the message as "Empty".

The fourth test case is location tracking, once the dustbin gets full the location is located in the google maps and it will be notified to the user about the location.

2. Result Analysis: Figure 3 shows the overall assembly of the garbage monitoring system where all the sensor and microcontroller board are assembled in a systematic manner.





Figure 3: Overall Architecture of the project

Figure 4 shows the sensor connected to the bin it contains the ultrasonic sensor, smokesensor and alcohol sensor.



Figure 4: The Connectivity of the Sensor

Figure 5 shows the connectivity of the Arduino uno microcontroller and the buzzerwhich response\ based on the connectivity of smoke and alcohol sensor.




Figure 5: The Connection of Arduino uno and the buzzer

Figure 6 shows the values of the ultrasonic sensor, smoke sensor and alcohol sensor on he serial monitor.

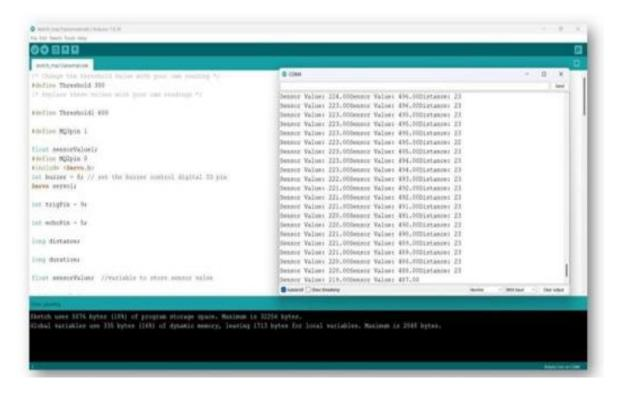


Figure 6: Program and output of the respective sensor on serial monitor

Figure 7 shows the connectivity between the ESP32 module and the ultrasonic sensor.




Figure 7: ESP32 connected with ultrasonic sensor.

Figure 8 shows the output of ESP32 module and the connectivity of module to theBlynk cloud and WhatsApp bot on serial monitor.

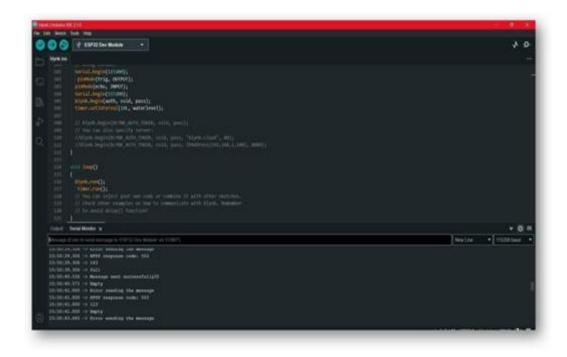


Figure 8: Program and output of ESP32 on serial monitor

Figure 9 is the website dashboard where the real-time monitoring of the bin is displayed.



Figure 9: Real-time display of bin on web dashboard

Figure 10 shows the monitoring of bin in mobile application and sending of alert message to WhatsApp whether the bin is full or empty.





Figure 10: Monitoring of bin on mobile application and alert message in WhatsApp

The above snapshot gives the front view and top view of the overall of garbage monitoring system where we can see the model and the circuitry of the entire system.



Figure 11: The above snapshot gives the overall top view of the garbage monitoring system




Figure 12: The above snapshot gives the overall side view of the garbage monitoring system

3. Summary: The application was developed using the Arduino Uno and ESP32 module. The programming languages that were used are embedded C, Blynk cloud, Blynk Mobile application and google maps API, the above figure shows the working of the application at various stages, since Arduino and ESp32 module which provides Wi-Fi and Internet connectivity feature are easy and convenient to use the project is implemented using these two microcontrollers.

VII. CONCLUSION AND SCOPE FOR FUTURE WORK

- 1. Conclusion: Today most of the cities need an effective way to segregate the waste as possible so that the cleanliness is maintained throughout their surrounding bins. The two main factors contributing to pollution are the rapid growth of the population and the expansion of industry. Extreme health risks for the community are posed by trash left in the streets and overflowing dustbins. These issues can be solved by utilizing technological advancement. A bin notifies the collecting truck for cleaning when it exceeds its threshold limit, saving time, money, and energy. The Arduino is convenient since it prevents bin overflow. It is helpful for IoT-based smart cities, which serve to maintain a healthy environment for both society and the populace. This initiative was started to support the idea of smart cities and create a clean India.
- 2. Scope for Future Work: Future system upgrades may include several sensors, if they were practical at the time. As technology progresses, additional sensors might also be added to the system to satisfy demands. It is possible to create smart phone applications that are easier to use, more effective, and more user-friendly. Future system upgrades may include several sensors if they were practical at the time. As technology progresses, additional sensors might also be added to the system to satisfy demands. It is possible to create smart phone applications that are easier to use, more effective, and more user-friendly.

REFERENCES

- [1] Neha shinde, Sayli Bhambre, Shraddha Thakur, Varsha Devkule "A Survey on Garbage Collection and Monitoring System for Smart cities using IOT", ISSN 2395- 0072, Volume: 05 Issue: 02, IRJET, Feb-2018
- [2] Sayali Suryakant Chalke, Mohini Bhalerao, Swapnali Bangar, Dhanashree Gaikwad, S. G. Dhengre "A Survey on IOT Based Smart Garbage Monitoring System", ISSN 2454-132X, Volume:04, Issue 02, IJARIIT.
- [3] Prajakta More, Shelkikar R.P "A Survey on Garbage Monitoring using IOT",ISSN 2319-8753,Vol. 8, Issue 6, June 2019.
- [4] Minhaz Uddin Sohag, Amit Kumer Podder "Smart garbage management system for a sustainable urban life", Volume 11,September 2020
- [5] Innu Sosunova, Jari Porras"IoT-Enabled Smart Waste Management Systems forSmart Cities: A Systematic Review", IEEE, July -2022
- [6] Harshita Chugh, Dushyant singh, Shahensha shaik, Ashwani Singla "IOT Based Smart Bin",e-ISSN: 2395-0056,Volume: 04 Issue: 09,Sep -2019
- [7] Murugaanandam S, Ganapathy V and Balaji R, "Efficient IOT Based Smart Bin for Clean Environment",Research Gate,April 2018
- [8] Dr.N.Sathish Kumar, B.Vijayalaxmi, R. Jeniferprarthana, A .Shankar "IOT Based Smart Garbage alert system using Arduino UNO", IEEE, July-2019
- [9] Mohammadhossein Ghahramani, MengChu Zhou ,Anna Molter, and Francesco Pilla"IoT-Based Route Recommendation for an Intelligent Waste Management System",IEEE INTERNET OF THINGS JOURNAL, VOL. 9, NO. 14 JULY 15, 2022
- [10] B Chowdhury and M U Chowdhury, "RFID based real-time smart waste management system in telecommunication network and applications conference 2007.ATNAC 2007.Australasian. IEEE, 2007