
COVID – 19 VS ENVIRONMENT OR AIR POLLUTION (E OR AP)



Dr. Harish Kumar Gupta Environmental Expert/ Specialist, L. N. M. Infra Projects Pvt. Ltd. BHOPAL (MP)





Present System of Environment

- What was Happening...!!
- Day to Day Working
 Effects...!!
- Remedial Actions...!!!
- Future Effects of EP...!!!
- Legal Provisions Regarding
 EP...!!!











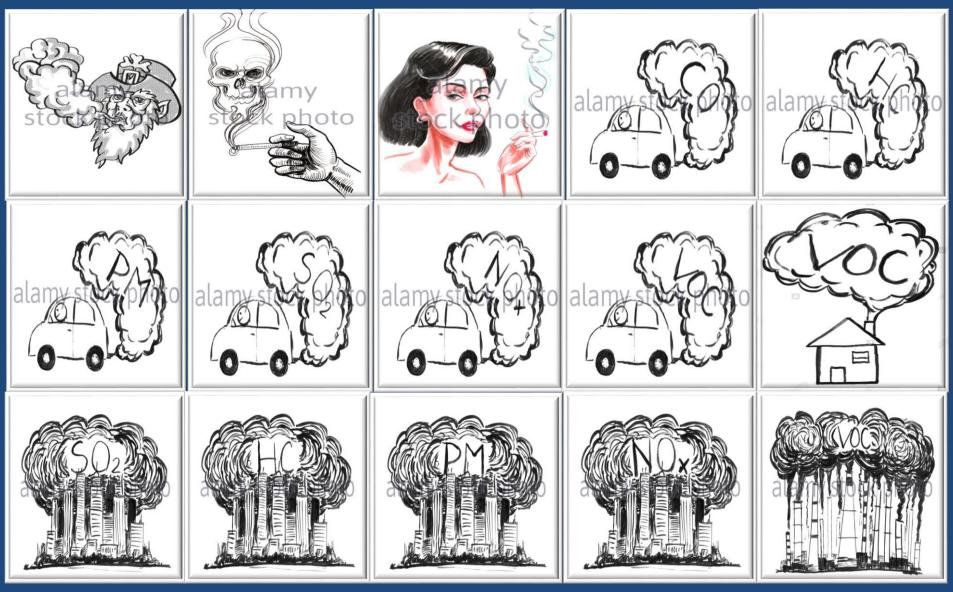





























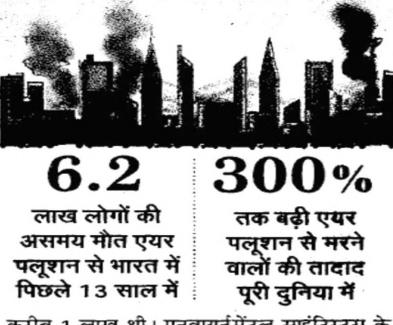






नवभारत टाइम्स/नई दिल्ली/14 फरवरी 2013 एयर पलूशन से खतरे की घंटी वीरेंद्र वर्मा ॥ नई दिल्ली

देश में हवा इतनी जहरीली हो गई है कि यह मौत का एक बडा कारण बनती जा रही है । ग्लोबल बर्डन ऑफ डिजीज (जीबीडी) की रिपोर्ट के मताबिक, पिछले 13 साल में भारत में एयर पलूशन से मरने वालों की तादाद 6 गुना से ज्यादा बढ गई है। 2000 में जब यह रिपोर्ट आई थी तो एयर पलुशन



से मरने वालों की संख्या करीब 1 लाख थी। एनवायर्नमेंटल साइंटिस्ट्स के मुताबिक, देश में मौत की 5वीं बड़ी वजह एयर पलूशन है। हाई ब्लड प्रेशर, इंडोर एयर पलूशन, स्मोकिंग और कुपोषण के साथ-साथ एयर पलूशन के कारण समय से पहले ही लोगों की मौतें हो रही हैं। सेंटर फॉर साइंस एंड एनवॉयरमेंट (सीएसई) की वर्क शॉप में बुधवार को साइंटिस्ट ने यह रिपोर्ट रखी।

क्या कहते हैं दिल्ली वाले

सीएसई ने दिल्ली में भी एक सर्वे कराया था। लोगों ने कहा कि पिछले 2 महीने के अंदर प्रदुषण में बढोतरी फील हुई है। सीएसई

की इंग्जेक्युटिव डायरे कटर अनुमिता राय चौधरी ने सुझाव दिया कि प्राइवेट वाहनों पर कंटोल मुताबिक, करना होगा। पुरे देश में एयर क्वालिटी केत मानक तय करने पडेंगे और उन पर

जहरीली हवा सांस की बीमारियों का बडा कारण

Continued....

79% ने कहा.

बढते वाहनों की

संख्या पल्शन

का कारण

74%市

सख्ती से अमल करना पडेगा, वरना हालात और बिगड जाएंगे।





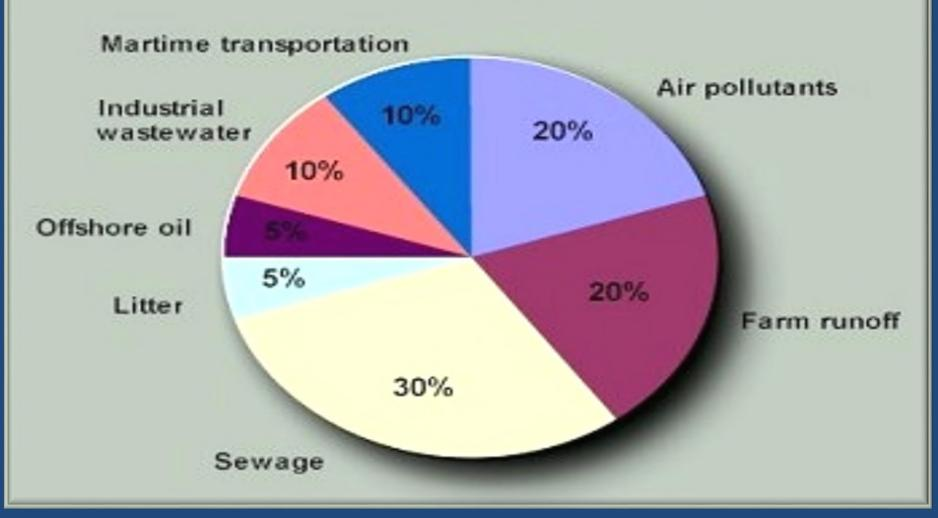









Pollutants Entering the Oceans











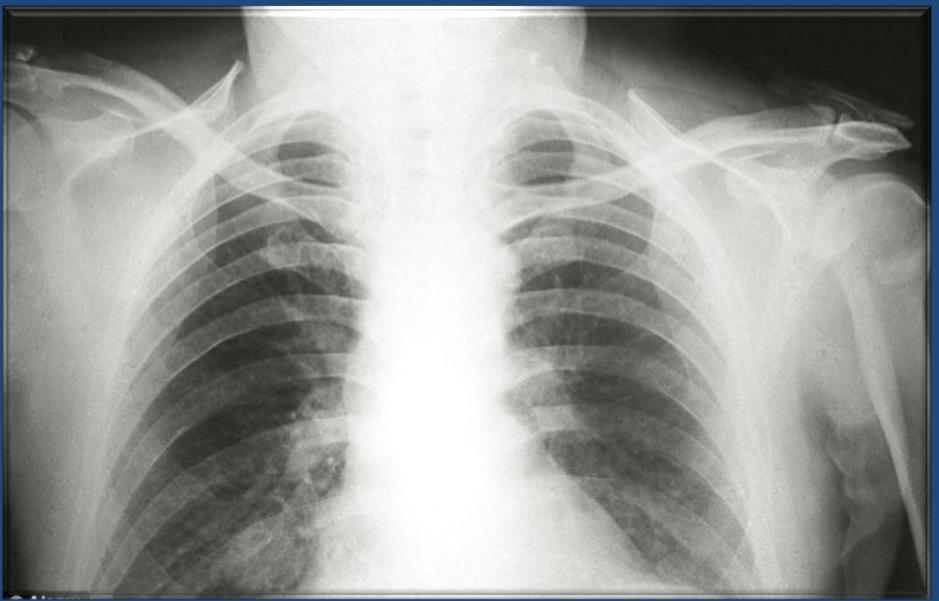






6/25/2022

Continued....





POLLUTANTS AND THEIR EFFECTS

POLLUTANT: PESTICIDES SOURCE: USE IN AGRICULTURE/ LANDSCAPING POSSIBLE EFFECT: NERVE DAMAGE/ BIRTH DEFECTS/CANCER



POLLUTANT: LEAD SOURCE: LEAD PAINT/GASOLINE POSSIBLE EFFECT: BRAIN & KIDNEY DAMAGE/LEARNING PROBLEMS

POLLUTANT: PM SOURCE: VEHICLE EXHAUST/FIRES/SMOKE POSSIBLE EFFECT: RESPIRATORY DAMAGE/BRONCHITIS/CANCER

POLLUTANT: COAL DUST SOURCE: COAL MINING BLACK POSSIBLE EFFECT: LUNG DISEASE

POLLUTANT: BACTERIA SOURCE: POOR SANITATION POSSIBLE EFFECT: GASTROINTESTINAL INFECTION

POLLUTANT: NOISE SOURCE: TRANSPORTATION/OTHER SOURCES POSSIBLE EFFECT: HEARING LOSS

(SOURCE: WORLD HEALTH ORGANIZATION)




Remedial Actions GNT

Grow

More

Trees








Remedial Actions PSF

Protect

Sea

Friends







Remedial Actions PNF

Protect

Nature

Friends







Remedial Actions SW

www.mmmindia.in

Save Water Every Drop Counts

Water is life ! It is a precondition for human, animal and plant life as well as an indispensable resource for the economy. Water also plays a fundamental role in the climate regulation cycle.





Remedial Actions EC

Everybody's

Contribution

Let's Pledge

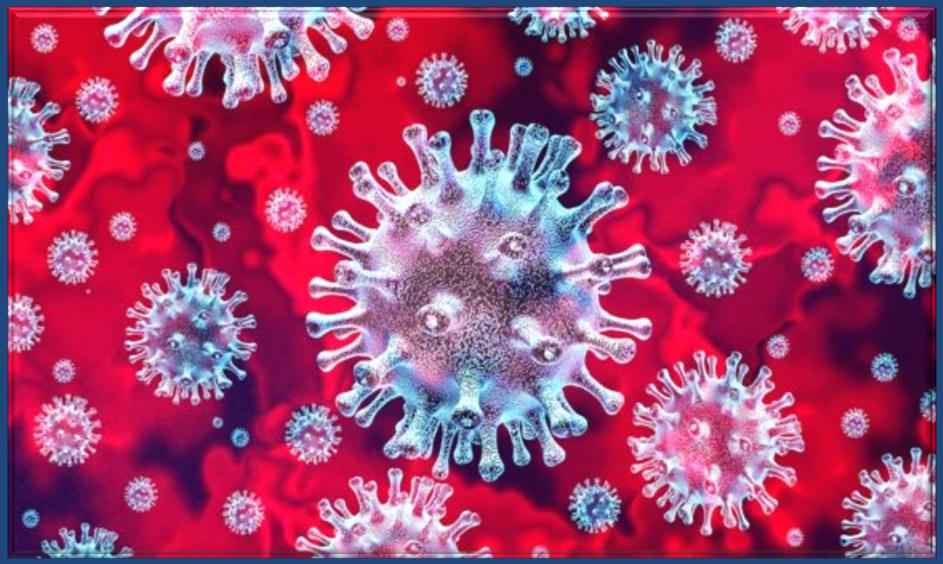








COVID – 19 Pandemic: Positive and Negative Repercussions

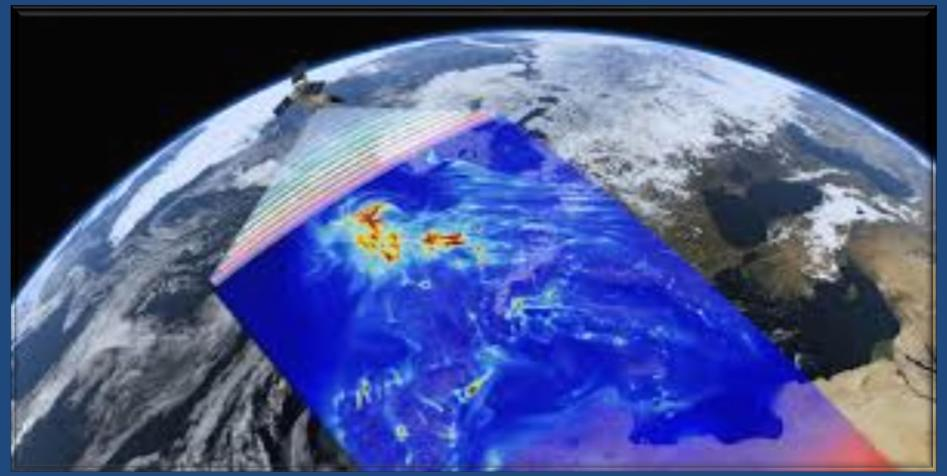







If we want to live longer, to be safer and in good health we must protect our environment...!!!

Less Travel = Less Congestion + Cleaner Air + Uncontaminated Water + Unpolluted Land – an Unexpected Upside Space





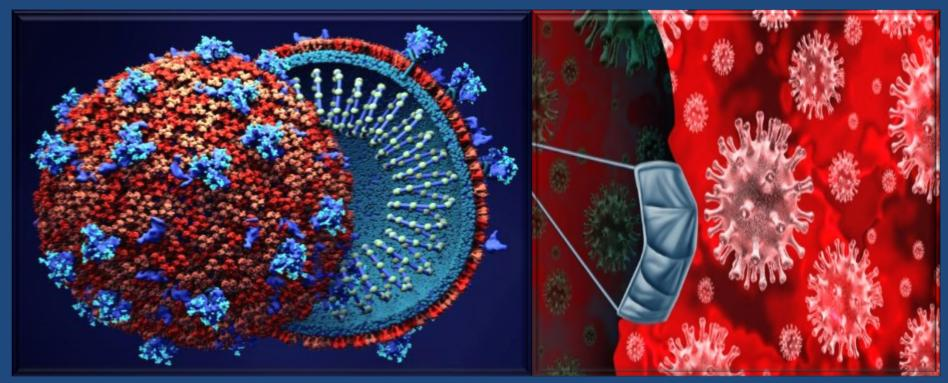
Scientists Figure Out How New Coronavirus Breaks into Human Cells



कोरोना को हराना है...!!! # Please Stay Home Save Precious Lives...!!! # घर पर रहोना...!!! # घर पर रहोना...!!!



COVID – 19 OR Coronavirus – Outbreaks



- COVID 19 Positive Effects on Natural Environment as increase in Air; Water and Land Quality;
- COVID 19 Negative Effects on Human Beings as Loss of Lives;
- Can low carbon investments help economies recover from coronavirus...?
- Governments and firm establishments are already observing for ways to revitalize development, following the global economic slowdown that COVID 19 is causing.
- Emissions reductions caused by economic recessions tend to be provisional and can lead to emissions progression as economies' challenge to get back on pathway.

Continued....

The Environmental Impact of COVID – 19







The 7 Best Things Came Out of This Lockdown 2.0



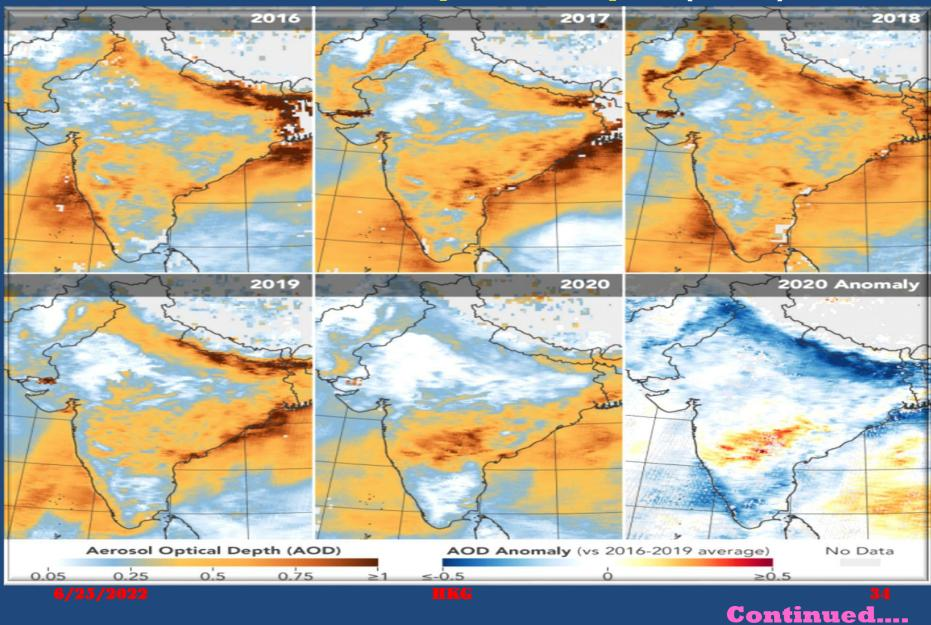
New Evidence Shows How COVID-19 Has Affected and Reduced Global Air Pollution (NASA/ NOAA)....!!!








Satellite Imageries: Air Pollution in India Plummets' Aerosol Optical Depth (AOD) 2020

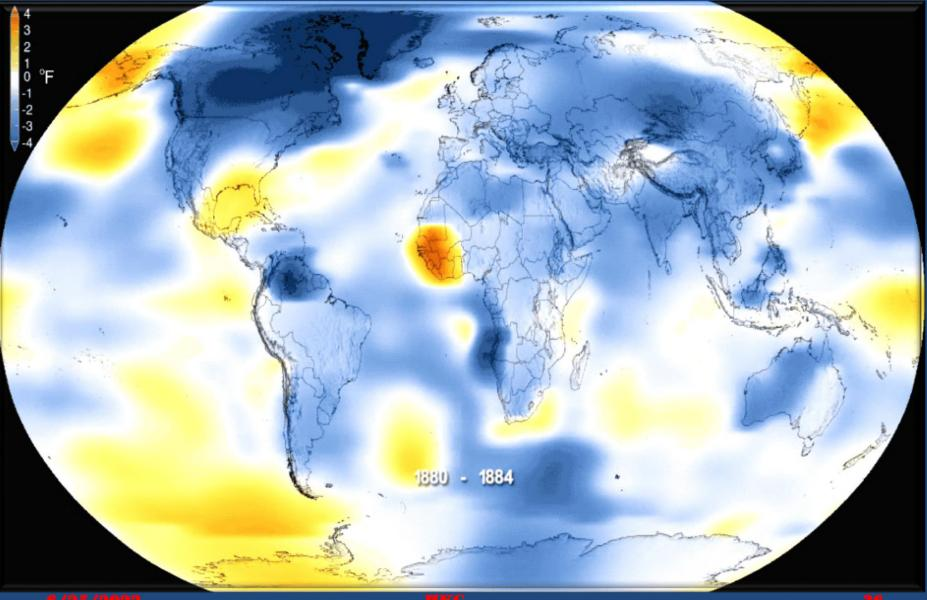


Melodramatic Satellite Videotape Shows Drop in Air Pollution Over Italy





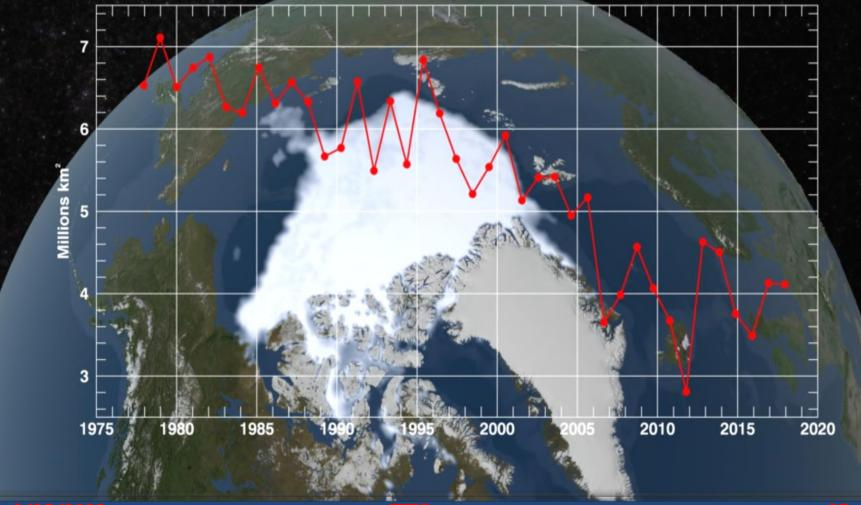
Earth's Long – Term Warming Trend can be seen in this Visualization of NASA's Global Temperature Record



Continued....

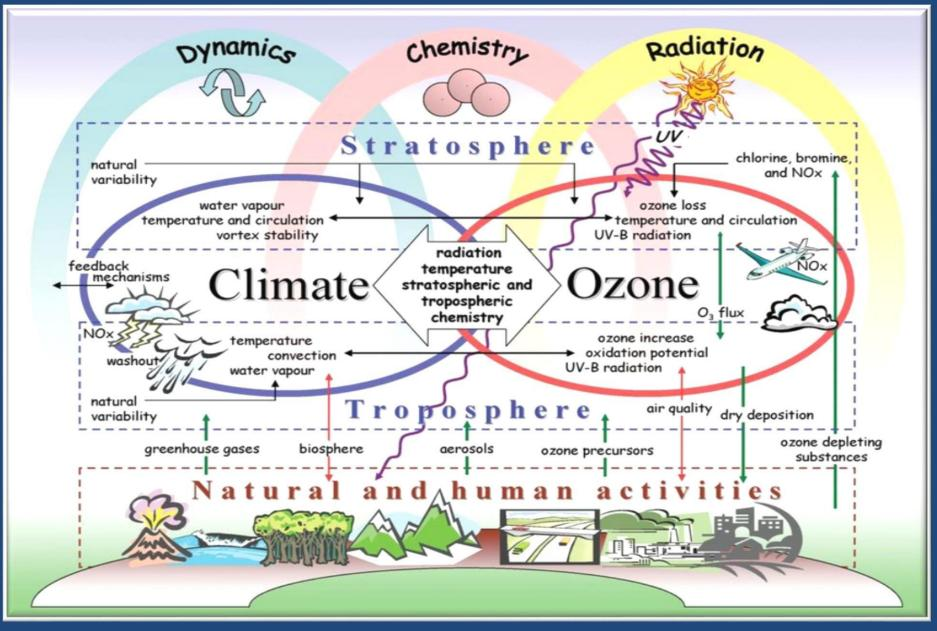
12.85 Percent per decade approximate decrease in annual minimum **ARCTIC SEA ICE (NASA)**

Annual Arctic Sea Ice Minimum Area



6/25/2022

Update of Ozone Vs Climate Feedback Linkages (NASA)

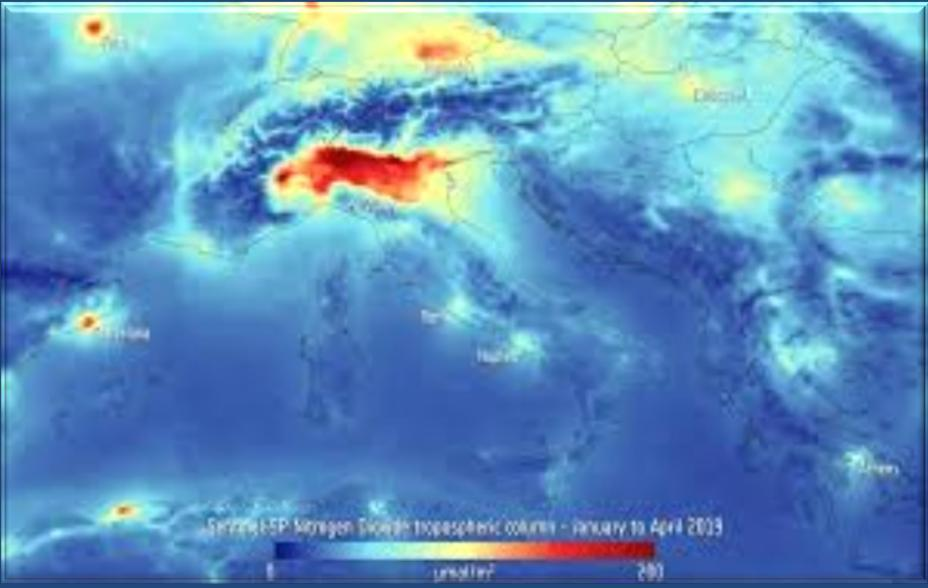






6/25/2022

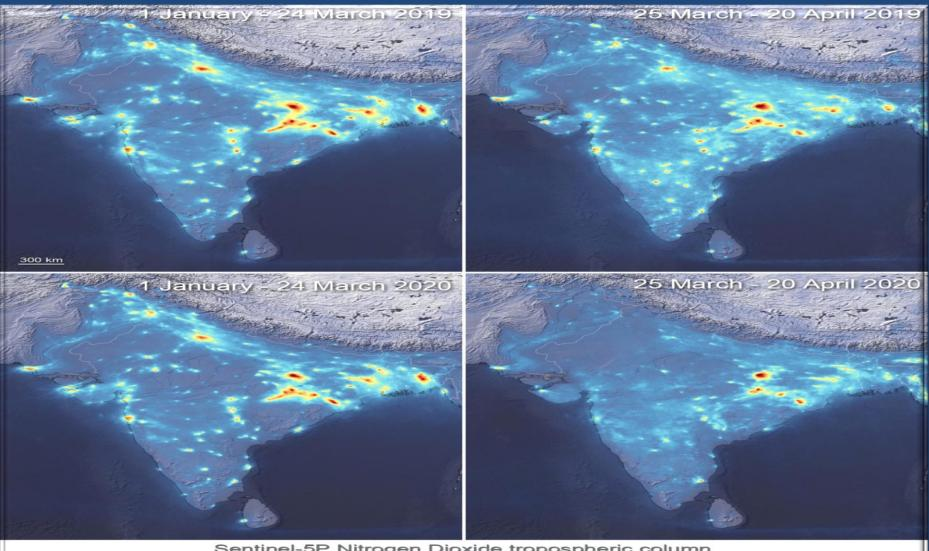
Coronavirus: Air Pollution and CO2 Fall Rapidly as COVID – 19 Virus Spreads



6/25/2022

HKG

Magnificent Satellite Imageries Shows Air Pollution Drop as NO2 – Concentrations – Over – India




Sentinel-5P Nitrogen Dioxide tropospheric column µmol/m²



зòо

Satellite Imageries shows Massive Reductions in Air Pollution

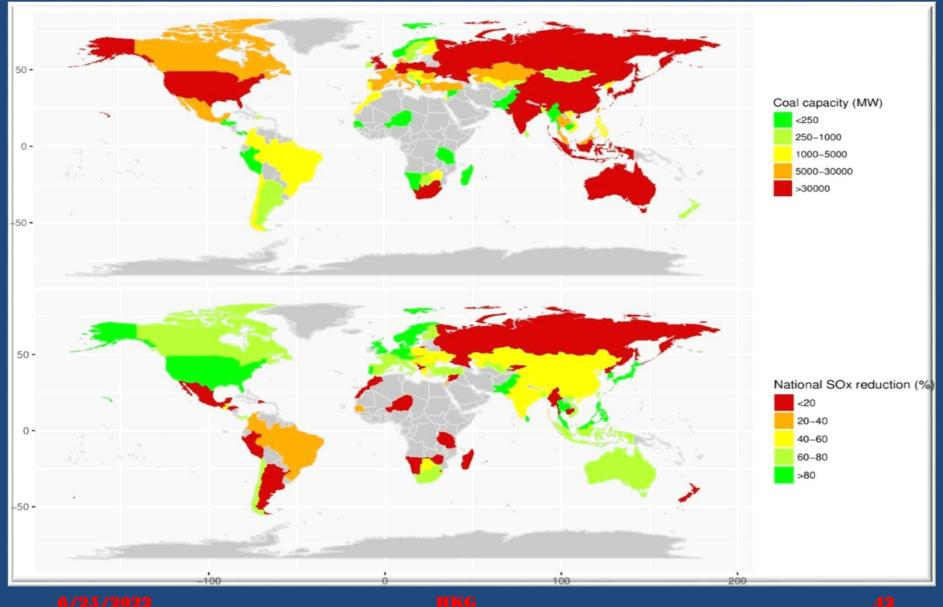


6/25/2022

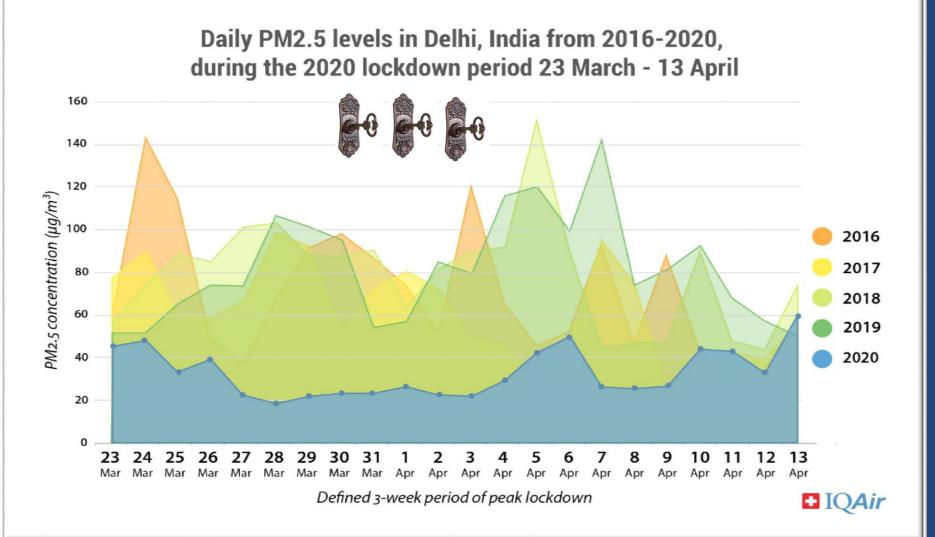
HKG



Nature: A Global Perspective on Sulfur Oxide Controls in Coal – Fired Power Plants and Cardiovascular Disease

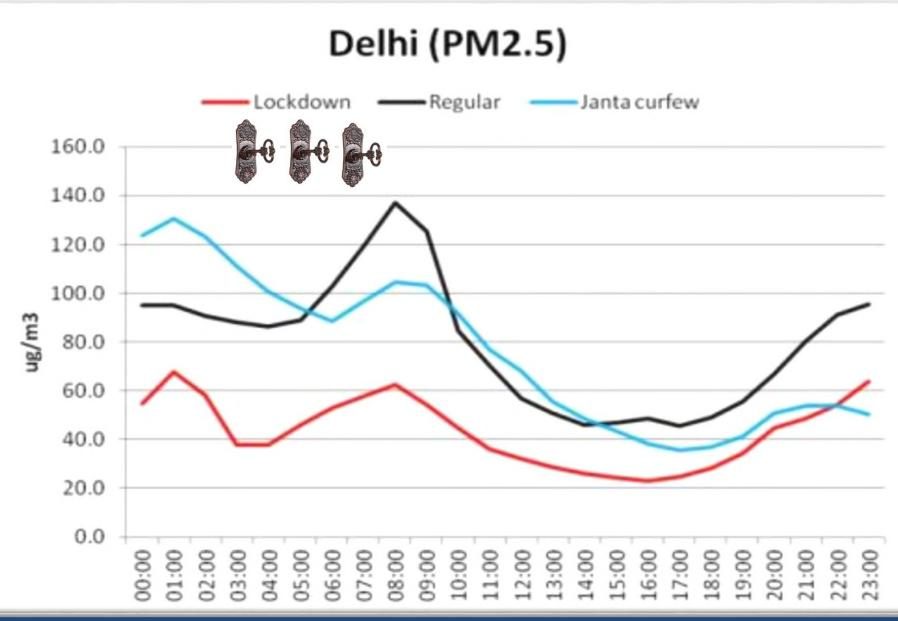


Delhi, Mumbai, Seoul and Wuhan See Record – Breaking Clear Skies as COVID – 19 Lockdowns Subdue Air Pollution



6/25/2022

COVID – 19 Flattens Peak – Hour Pollution



6/25/2022

Major Cities Around the World See Improvements in Air Quality

Daily average NO₂ concentration in the air in selected cities April 1-15 (2019 and 2020)



- 2019 - 2020

Central locations, NO₂ concentration displayed as index value Source: World Air Quality Index

6/25/2022

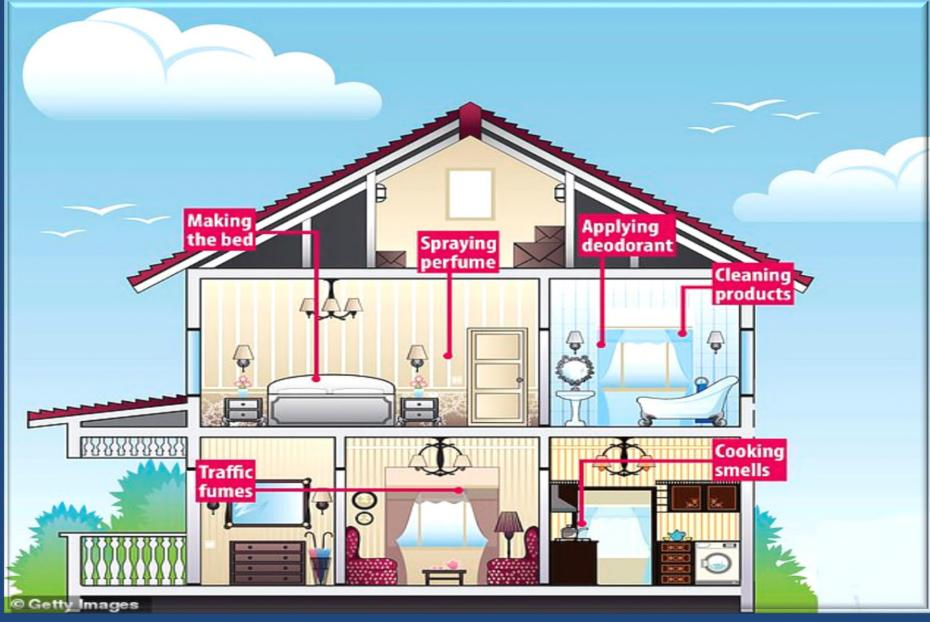
The Flat Rates of Peak – Hour Pollution Due to The Lockdown 2.0, Proves Why Strong Action is Needed to Reduce Traffic Volumes and Cut Tailpipe Emissions to Near Zero...!!!







What's Secretly Polluting The Air Inside YOUR Home...???



6/25/2022


Coronavirus Lockdown 2.0 | Air Quality Improves in Over 90 Cities...!!!








The COVID – 19 Pandemic has Led to a Huge, Global Drop in Air Pollution...!!!





Partnering to Act on Land Conservation...!!!





Soil and Land Conservation Act...!!!



6/25/2022





Peacock Dancing in the Garden...!!!





Peacock Dancing in the Forest...!!!





Opportunities for Forest Conservation Act (FCA) and Sustainability







Land and Water Conservation Act (1965)





Red Mangrove Islands (Rhizophora mangle) Biomes Wetlands





Future Effects

(Present Pollution Level Status after 20 to 30 Years)

- Reduction in Global Warming;
- Reduction of Ozone Layer Depletion;
- Reduction in Risk of Black Hole;
- Quality Pollution Reduction in Natural Properties Like Land; Air and Water;
- Inspirational: MP's First Startup's Success (www.TheKabadiwala.com);



Encouraging: MP's First Startup's Achievement Story (www.TheKabadiwala.com)



6/25/2022



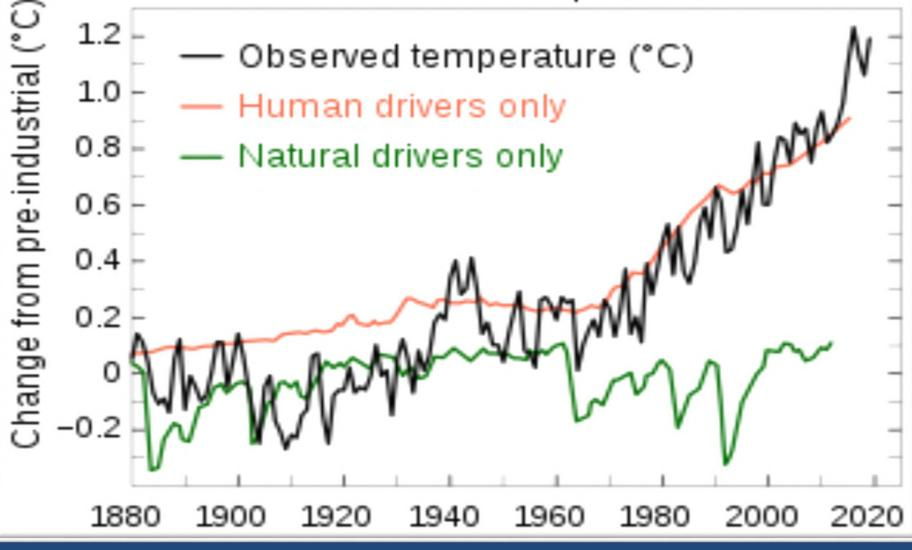
Legal Provisions Regarding Environmental Protection Act (EPA)

- Soil and Land Conservation Act 1945 Agriculture and Food;
- Wild Life Protection Act 1972;
- Prevention & control of Pollution Act 1974;
- Forest Conservation Act 1980;
- Environment Protection Act 1986;
- Land Conservation Act 1960 (Revised 1989);



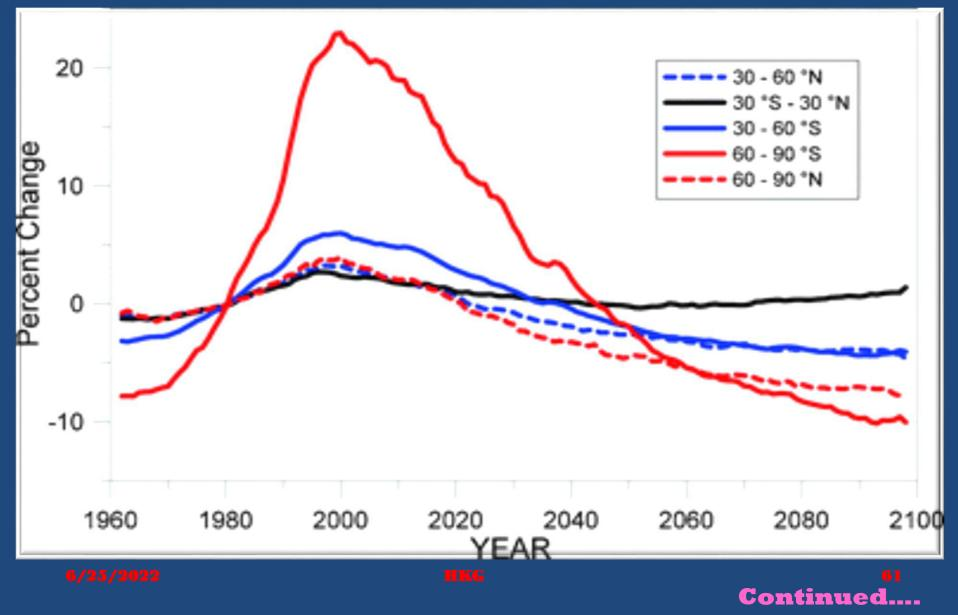
NASA Global Warming Measures...!!!





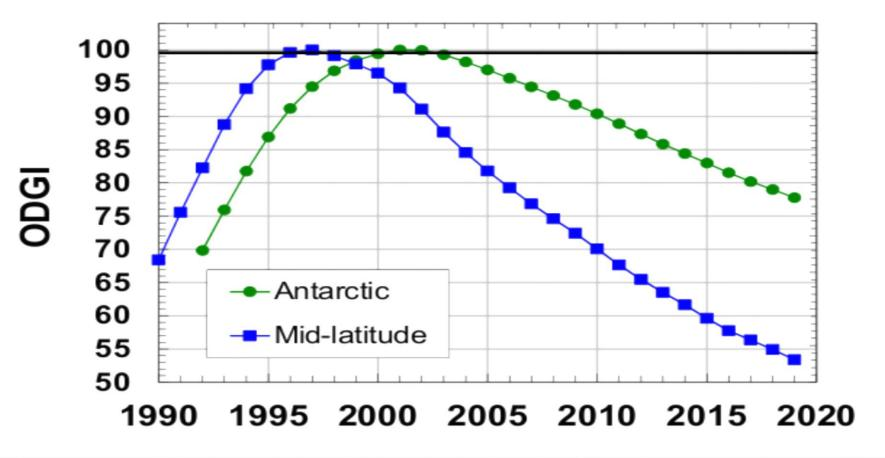
6/25/2022

Royal Society of Chemistry: Ozone Depletion and Climate Change



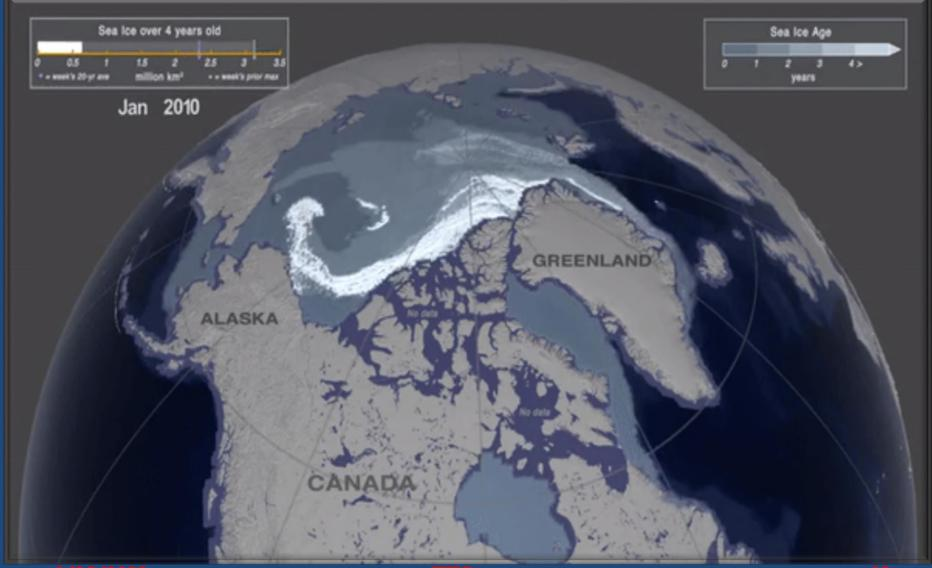
NOAA's Earth System Research Laboratory (ESRL) Global Monitoring Laboratory – The NOAA Ozone Depleting Gas Index

NOAA Ozone Depleting Gas Index (ODGI)



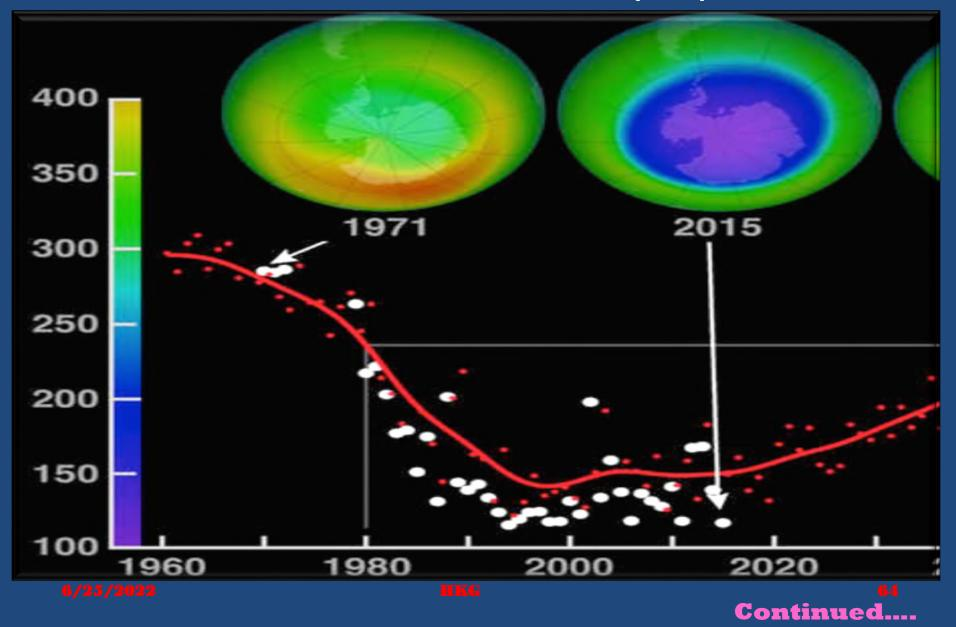


2020 Vision: Looking Back to Drive Forward – Climate Change (NASA)

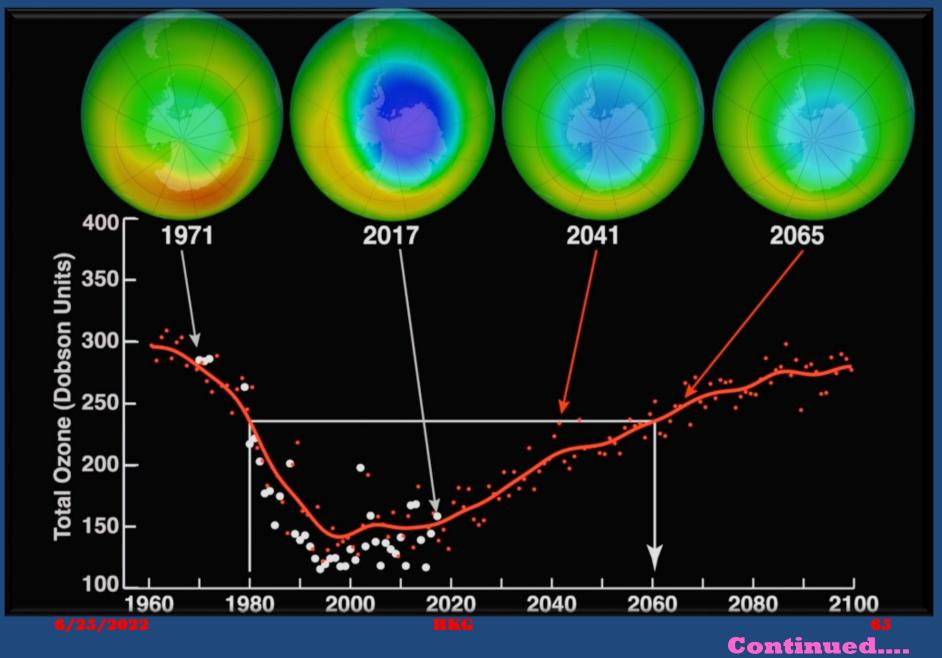


6/25/2022

Ozone Layer Over the Antarctic: The Good, the Bad, and the Chloro – Floro – Carbons (CFC)



The Antarctic Ozone Hole Will Recover (NASA)



The Causes of Climate Change (NASA)

The Greenhouse Effect

"Events...!!!

Like in Future Due to Global Warming, Greenhouse Effect, Climate Change and Increasing Temperature as Well as Tremendous Imprints of Heat Waves Causing Numerous Types of Infectious Viral Disease"

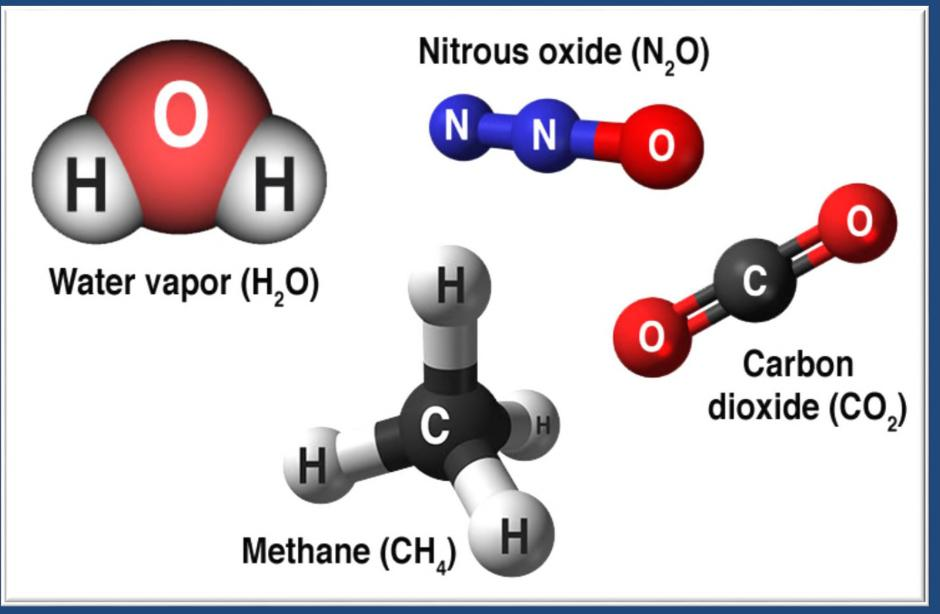
Impressions OR Footprints

GLOBAL AND UNIVERSAL SCALE!!

climate.nasa.gov



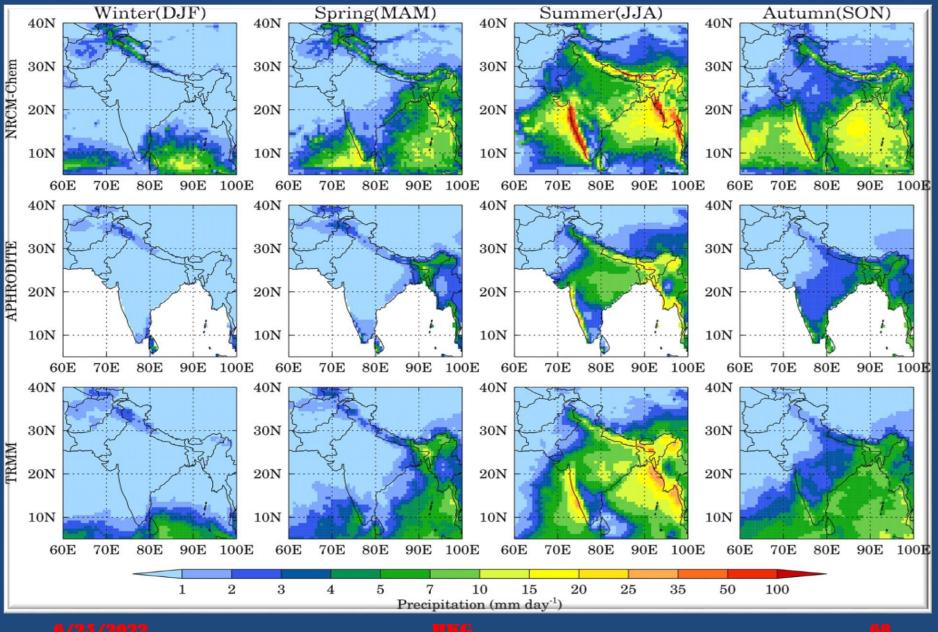
Gases that Contribute to the Greenhouse Effect Include



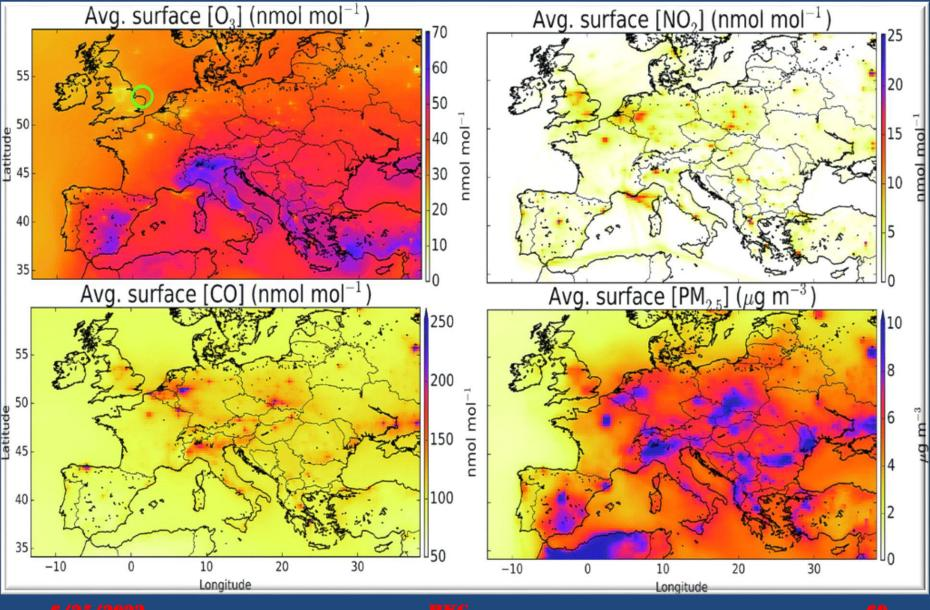


6/25/2022

How Will Air Quality Change in South Asia by 2050



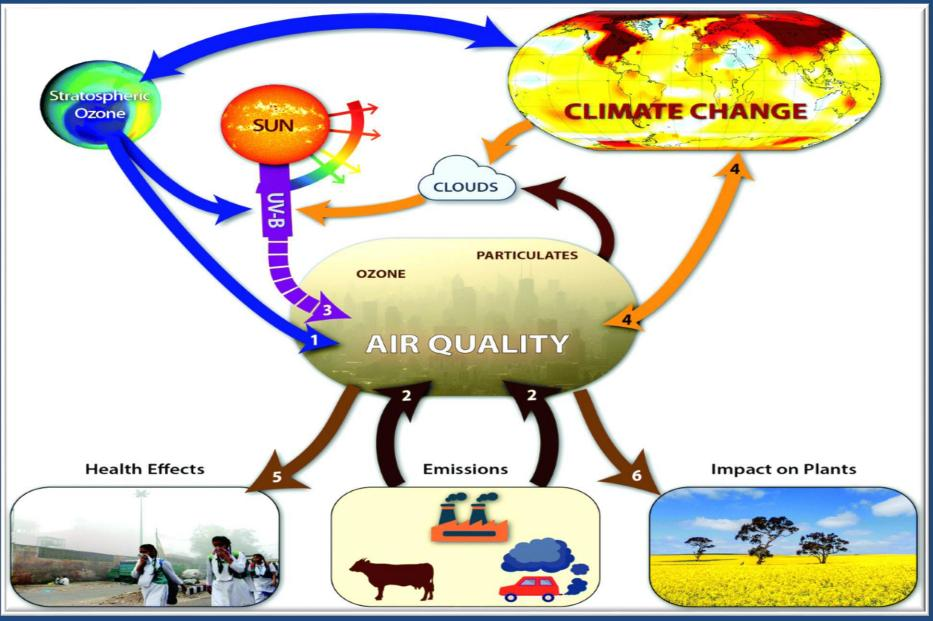
Effects of Halogens' Compound on European Air – Quality



6/25/2022

HKG

Interactive Effects of Changing Stratospheric Ozone and Climate on Air Quality



6/25/2022

HKG



Refresh Living and Black Ink Hand Drawing of Smoke Coming from House Chimney, Volatile Organic Compound (VOC) Or Air Pollution Concept







F resh living







Daring Weather OR Climate Action Strategy can Stimulate Economic Growth



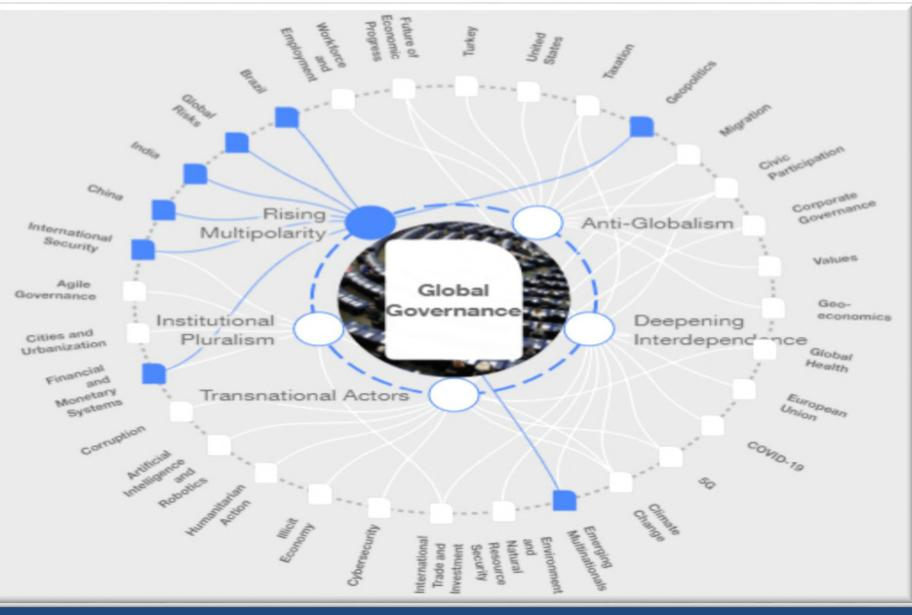


People Stay Home, Aerosol Levels Hit 20 – Year Low in India: NASA (Reliable Decrease in Pollution Ranks)





Global Strategic Intelligence



6/25/2022

HKG

Dr. Harish Kumar Gupta E-mail: hg234276@gmail.com; h.g@rediffmail.com

EX : Principal Investigator and Scientist Fellow sponsored by Department of Science and Technology, New Delhi, (http://www.serc-dst.org/)

Among 2000 Outstanding Scientists 2010 Award: The International Biographical Centre, Cambridge, England. (http://www.internationalbiographicalcentre.com)

A Member of the Asia – Pacific Research Association,
 @ RAFFLES SINGAPORE (049318)
 Official Website: http://www.apacsci.com/





SEE

NEXT

Dr. Harish Kumar Gupta

U

6/25/2022

HKG

76

TIME